

ACTS CONSTRUCTION, LLC TEST REPORT

SCOPE OF WORK

ASTM E2634 PENETRATION EVALUATION OF ICF

REPORT NUMBER

M7067.01-106-31 R0

TEST DATE

10/20/21

ISSUE DATE

11/08/21

RECORD RETENTION END DATE

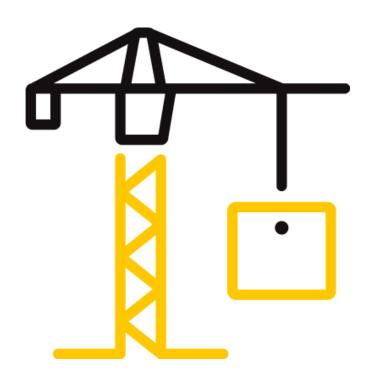
10/20/25

PAGES

7

DOCUMENT CONTROL NUMBER

RT-R-AMER-Test-2827 (09/09/21) © 2017 INTERTEK





Telephone: 717-764-7700 Facsimile: 717-764-4129 www.intertek.com/building

TEST REPORT FOR ACTS CONSTRUCTION, LLC

Report No.: M7067.01-106-31 R0

Date: 11/08/21

REPORT ISSUED TO

ACTS CONSTRUCTION, LLC

7816 113th Avenue Pleasant Prairie, Wisconsin 53158

SECTION 1

SCOPE

Product: ICF

Architectural Testing, Inc. (an Intertek company) dba Intertek Building & Construction (B&C) was contracted by Acts Construction, LLC to evaluate ICF in accordance with ASTM E2634 for Penetration of No. 6 Drywall Screws. Results obtained are tested values and were secured by using the designated test methods. Testing was conducted at the Intertek B&C test facility in York, Pennsylvania.

This report does not constitute certification of this product nor an opinion or endorsement by this laboratory.

Unless differently required, Intertek reports apply the "Simple Acceptance" rule, also called "Shared Risk approach," of ILAC-G8:09/2019, Guidelines on Decision Rules and Statements of Conformity.

For INTERTEK B&C:

COMPLETED BY:	Joshua A. Kennedy	REVIEWED BY:	Dawn M. Chaney
TITLE:	Technician III	TITLE:	Technician Team Lead
	Material Laboratory		Materials Laboratory
SIGNATURE:		SIGNATURE:	
DATE:	11/08/21	DATE:	11/08/21
JAK:dmc/alts			

This report is for the exclusive use of Intertek's Client and is provided pursuant to the agreement between Intertek and its Client.

This report is for the exclusive use of Intertek's Client and is provided pursuant to the agreement between Intertek and its Client. Intertek's responsibility and liability are limited to the terms and conditions of the agreement. Intertek assumes no liability to any party, other than to the Client in accordance with the agreement, for any loss, expense or damage occasioned by the use of this report. Only the Client is authorized to permit copying or distribution of this report and then only in its entirety. Any use of the Intertek name or one of its marks for the sale or advertisement of the tested material, product or service must first be approved in writing by Intertek. The observations and test results in this report are relevant only to the sample(s) tested. This report by itself does not imply that the material, product, or service is or has ever been under an Intertek certification program.

Version: 09/09/21 Page 2 of 7 RT-R-AMER-Test-2827



Telephone: 717-764-7700 Facsimile: 717-764-4129 www.intertek.com/building

TEST REPORT FOR ACTS CONSTRUCTION, LLC

Report No.: M7067.01-106-31 R0

Date: 11/08/21

SECTION 2

SUMMARY OF TEST RESULTS

PROCEDURE	PROPERTY	REQUIRED	AVERAGE RESULT	OUTCOME
ASTM D2634,	Penetration	≤2 seconds	1.24 seconds	PASS
ASTM C645	Time			

SECTION 3

TEST METHODS

The specimens were evaluated in accordance with the following:

ASTM E2634-18, Standard Specification for Flat Wall Insulating Concrete Form (ICF) Systems, Section 6.3.2 and Annex 1

ASTM C645-18, Standard Specification for Nonstructural Steel Framing Members, Section 10

SECTION 4

MATERIAL SOURCE

The ICF material was provided by Acts Construction, LLC. The following was received in acceptable condition on 09/20/21:

- Two nominally 60-inch long by 16-inch wide by 12-inch thick ICF assemblies containing polystyrene foam and ICF cross ties
- One nominally 8-foot long by 2-foot wide by 0.6-inch thick piece of gypsum drywall
- Ten nominally 2-inch long No. 6 coarse thread drywall screws

Refer to the product description photos in Section 10. The materials tested as received. Representative materials/test specimens will be retained by Intertek B&C for a minimum of four years from the test completion date.

SECTION 5

LIST OF OFFICIAL OBSERVERS

NAME	COMPANY
Joshua A. Kennedy	Intertek B&C
Dawn M. Chaney	Intertek B&C



Telephone: 717-764-7700 Facsimile: 717-764-4129 www.intertek.com/building

TEST REPORT FOR ACTS CONSTRUCTION, LLC

Report No.: M7067.01-106-31 R0

Date: 11/08/21

SECTION 6

TEST PROCEDURE

All conditioning of test specimens and test conditions were at standard laboratory conditions unless otherwise reported. Refer to the test related photos in Section 10. Calibration certificates are available upon request.

ASTM D2634, ASTM C645, Penetration

The penetration time for a No. 6 coarse thread drywall screw to drive through four paper joint pieces, 5/8" gypsum drywall, and a polystyrene foam embedded plastic cross tie was determined utilizing a power-driven drill screw gun capable of 4,000 rpm with a depth-sensitive nose piece and a stopwatch (ICN: INT00341). The test was conducted on full-size ICF assemblies with a 6-inch square gypsum board piece and four 2-inch square paper joint tape pieces centered over a cross tie. The two-inch drywall screw was driven under a 30 lb_f applied load using a Dewalt Model DW272 electric screw gun.

SECTION 7

TEST SPECIMEN DESCRIPTIONS

TEST PROCEDURE	NUMBER OF SPECIMENS	NOMINAL SPECIMEN DIMENSIONS	VISUAL CHARACTERISTICS
ASTM C645	5	6 x 6 x 2 inch	White foam, black ties

SECTION 8

TEST RESULTS

ASTM D2634, ASTM C645, Penetration

SPECIMEN	DRIVE TIME	SPIN OUT	OBSERVATIONS
	(sec)		
1	1.44	No	Screw fully seated; all components snug
2	1.07	No	Screw fully seated; all components snug
3	1.00	No	Screw fully seated; all components snug
4	1.09	No	Screw fully seated; all components snug
5	1.60	No	Screw fully seated; all components snug
Average	1.24		,

SECTION 9

CONCLUSION

The ICF assemblies met the specified performance requirements listed in ASTM E2634, Section 6.3.2 and ASTM C645, Section 10.

Version: 09/09/21 Page 4 of 7 RT-R-AMER-Test-2827



Telephone: 717-764-7700 Facsimile: 717-764-4129 www.intertek.com/building

TEST REPORT FOR ACTS CONSTRUCTION, LLC

Report No.: M7067.01-106-31 R0

Date: 11/08/21

SECTION 10

PHOTOGRAPHS



Photo No. 1 ICF Assemblies, As Received




Photo No. 2
Typical Drywall Screw Detail



Telephone: 717-764-7700 Facsimile: 717-764-4129 www.intertek.com/building

TEST REPORT FOR ACTS CONSTRUCTION, LLC

Report No.: M7067.01-106-31 R0

Date: 11/08/21



Photo No. 3
Typical Penetration Test Setup Detail




Photo No. 4
Typical Penetration Post-Test Detail



Telephone: 717-764-7700 Facsimile: 717-764-4129 www.intertek.com/building

TEST REPORT FOR ACTS CONSTRUCTION, LLC

Report No.: M7067.01-106-31 R0

Date: 11/08/21

SECTION 11

REVISION LOG

REVISION #	DATE	PAGES	REVISION
0	11/08/21	N/A	Original Report Issue