

# ACTS CONSTRUCTION, LLC TEST REPORT

#### **SCOPE OF WORK**

ASTM E2634 MATERIAL PROPERTY (ASTM D638 TENSILE STRENGTH AND ASTM D732 SHEAR STRENGTH) EVALUATION OF CROWN ICF 7-INCH PLASTIC CROSS TIES

# **REPORT NUMBER**

M1593.01-106-31 RO

#### **TEST DATE**

04/21/21

## **ISSUE DATE**

05/04/21

## **RECORD RETENTION END DATE**

04/21/25

## **PAGES**

14

# **DOCUMENT CONTROL NUMBER**

ATI 00231 (09/05/17) RT-R-AMER-Test-2827 © 2017 INTERTEK





Telephone: 717-764-7700 Facsimile: 717-764-4129 www.intertek.com/building

#### TEST REPORT FOR ACTS CONSTRUCTION, LLC

Report No.: M1593.01-106-31 R0

Date: 05/04/21

#### **REPORT ISSUED TO**

# **ACTS CONSTRUCTION, LLC**

7816 113th Avenue Pleasant Prairie, Wisconsin 53158

#### **SECTION 1**

#### **SCOPE**

**Product**: Crown ICF 7-inch Plastic Cross Ties

Intertek Building & Construction (B&C) was contracted by Acts Construction, LLC to evaluate Crown ICF 7-inch plastic cross ties for compliance to ASTM E2634 for ICF Systems, in accordance with ASTM D638 for Tensile Properties and ASTM D732 for Shear Strength. Results obtained are tested values and were secured by using the designated test methods. Testing was conducted at the Intertek B&C test facility in York, Pennsylvania.

This report does not constitute certification of this product nor an opinion or endorsement by this laboratory.

## For INTERTEK B&C:

COMPLETED BY:	Joshua A. Kennedy	REVIEWED BY:	Joseph M. Brickner
TITLE:	Technician III	TITLE:	Laboratory Supervisor
	Materials Laboratory		Materials Laboratory
SIGNATURE:		SIGNATURE:	
DATE:	05/04/21	DATE:	05/04/21
JAK:jmb/als	•		•

This report is for the exclusive use of Intertek's Client and is provided pursuant to the agreement between Intertek and its Client. Intertek's responsibility and liability are limited to the terms and conditions of the agreement. Intertek assumes no liability to any party, other than to the Client in accordance with the agreement, for any loss, expense or damage occasioned by the use of this report. Only the Client is authorized to permit copying or distribution of this report and then only in its entirety. Any use of the Intertek name or one of its marks for the sale or advertisement of the tested material, product or service must first be approved in writing by Intertek. The observations and test results in this report are relevant only to the sample(s) tested. This report by itself does not imply that the material, product, or service is or has ever been under an Intertek certification program.

Version: 09/05/17 Page 2 of 14 RT-R-AMER-Test-2827



Telephone: 717-764-7700 Facsimile: 717-764-4129 www.intertek.com/building

## TEST REPORT FOR ACTS CONSTRUCTION, LLC

Report No.: M1593.01-106-31 R0

Date: 05/04/21

#### **SECTION 2**

#### **SUMMARY OF TEST RESULTS**

PROCEDURE	PROPERTY	REQUIRED	RESULT	OUTCOME
ASTM D638	Tensile Load	2.67 kN	3.05 kN	Pass
ASTM D732	Shear Strength	2.47 MPa	21.6 MPa	Pass

#### **SECTION 3**

#### **TEST METHODS**

The specimens were evaluated in accordance with the following:

**ASTM D638-14**, Standard Test Method for Tensile Properties of Plastics

**ASTM D732-17**, Standard Test Method for Shear Strength of Plastics by Punch Tool

For compliance to **ASTM E2634-18**, Standard Specification for Flat Wall Insulating Concrete Form (ICF) Systems

## **SECTION 4**

#### **MATERIAL SOURCE**

The Crown ICF plastic cross tie materials were provided by Acts Construction, LLC. The following were received in acceptable condition on 4/5/2021:

 Thirty-two (32), nominally 14.75-inch long by 10.25-inch wide by 1.5-inch thick black plastic cross ties

Refer to the product description photos in Section 10. The material was tested as received with the exception of preparing the smaller test specimens from the materials. Representative materials/test specimens will be retained by Intertek B&C for a minimum of four years from the test completion date.

#### **SECTION 5**

#### LIST OF OFFICIAL OBSERVERS

NAME	COMPANY
Joshua A. Kennedy	Intertek B&C
Joseph M. Brickner	Intertek B&C

Version: 09/05/17 Page 3 of 14 RT-R-AMER-Test-2827



Telephone: 717-764-7700 Facsimile: 717-764-4129 www.intertek.com/building

#### TEST REPORT FOR ACTS CONSTRUCTION, LLC

Report No.: M1593.01-106-31 R0

Date: 05/04/21

#### **SECTION 6**

#### **TEST PROCEDURES**

All conditioning of test specimens and test conditions were at standard laboratory conditions unless otherwise reported. Refer to the test photos in Section 10 and datasheets in Section 11. Calibration certificates available upon request.

## ASTM D638 - Tensile Strength (Modified by ASTM E2634)

The tensile strength of the plastic cross tie material was determined utilizing an Instron Model 3369 UTM (ICN: 005740) equipped with a 10-kN load cell (ICN: 005965) and operating at a crosshead speed of 25.0 mm/min. Each side of the cross tie was held in steel grips at a grip separation of 179.13 mm and pulled in tension until a failure mode occurred. Dimensions were measured with a Fowler digital caliper (ICN: INT01066). The Minimum Web Cross Section Area (WCSA) is 67.25 mm². The wall surface area is 825.8 cm² (0.889 ft²) as referenced in Test Plan Report G104501129MID-001.

#### ASTM D732 - Shear Strength (Modified by ASTM E2634)

The shear strength of the plastic cross tie material was determined utilizing an Instron Model 3369 UTM (ICN: 005740) equipped with a 50-kN load cell (ICN: INT01425) and operating at a crosshead speed of 1.27 mm/min. Each specimen had 10.5-mm hole drilled in the center and stabilized with a 25.35-mm diameter steel punch and spacer bolted through the hole. The specimens were secured in a steel fixture with a 25.4-mm hole and a compressive force was loaded onto the punch until a failure mode occurred. Dimensions were measured with a Fowler digital caliper (ICN: INT01066). The Web Tributary Area (WTA) is 825.8 cm² (0.889 ft²) as referenced in Test Plan Report G104501129MID-001.

#### **SECTION 7**

# **TEST SPECIMEN DESCRIPTIONS**

TEST PROCEDURE	NUMBER OF SPECIMENS	NOMINAL SPECIMEN DIMENSIONS	VISUAL CHARACTERISTICS
ASTM D638	5	15 x 10 x 1.5 inch	Black
ASTM D732		2 x 1.5 x 0.23 inch	

Version: 09/05/17 Page 4 of 14 RT-R-AMER-Test-2827



Telephone: 717-764-7700 Facsimile: 717-764-4129 www.intertek.com/building

# TEST REPORT FOR ACTS CONSTRUCTION, LLC

Report No.: M1593.01-106-31 R0

Date: 05/04/21

#### **SECTION 8**

#### **TEST RESULTS**

## ASTM D638 - Tensile Strength (Modified by ASTM E2634)

SPECIMEN	CROSS-SECTION AREA (mm²)	MAXIMUM LOAD (N)	TENSILE STRENGTH (kN/m²)	ELASTIC MODULUS (MPa)
1	67.93	3,110	45,800	1,383
2	67.38	3,020	44,800	1,321
3	68.09	3,000	44,000	1,346
4	68.26	3,030	44,300	1,363
5	67.25	3,090	46,000	1,444
Average	67.78	3,050	45,000	1,372
Std. Dev.	0.44	49.8	874	46.7

# ASTM D732 - Shear Strength (Modified by ASTM E2634)

SPECIMEN	THICKNESS (mm)	MAXIMUM LOAD (N)	SHEAR STRENGTH (MPa)	SHEAR MODULUS (MPa)
1	5.87	10,100	21.7	94.1
2	5.98	10,300	21.7	128
3	5.85	9,580	20.6	83.6
4	5.92	10,400	22.2	117
5	5.95	10,300	21.8	126
Average	5.91	10,200	21.6	110
Std. Dev.	0.05	348	0.60	19.9

## **SECTION 9**

## **CONCLUSION**

The Crown ICF 7-inch plastic cross tie product met the specified performance requirements of ASTM E2634 for Section 6.2.5 Cross Tie Tensile Strength and Section 6.2.6 Cross Tie Shear Strength.

Version: 09/05/17 Page 5 of 14 RT-R-AMER-Test-2827



Telephone: 717-764-7700 Facsimile: 717-764-4129 www.intertek.com/building

# TEST REPORT FOR ACTS CONSTRUCTION, LLC

Report No.: M1593.01-106-31 R0

Date: 05/04/21

## **SECTION 10**

#### **PHOTOGRAPHS**



Photo No. 1
Typical Cross Tie Product, As Received



Photo No. 2
Typical Tensile Test Setup Detail



Telephone: 717-764-7700 Facsimile: 717-764-4129 www.intertek.com/building

# TEST REPORT FOR ACTS CONSTRUCTION, LLC

Report No.: M1593.01-106-31 R0

Date: 05/04/21




Photo No. 3
Typical Tensile Test In-Progress Detail



Photo No. 4
Typical Tensile Failure Mode Detail



Telephone: 717-764-7700 Facsimile: 717-764-4129 www.intertek.com/building

# TEST REPORT FOR ACTS CONSTRUCTION, LLC

Report No.: M1593.01-106-31 R0

Date: 05/04/21




Photo No. 5
Typical Shear Specimen Detail



Photo No. 6
Typical Shear Test Setup Detail



Telephone: 717-764-7700 Facsimile: 717-764-4129 www.intertek.com/building

# TEST REPORT FOR ACTS CONSTRUCTION, LLC

Report No.: M1593.01-106-31 R0

Date: 05/04/21



Photo No. 7
Typical Shear Test In-Progress Detail



Photo No. 8
Typical Post-Test Shear Specimen Detail



Telephone: 717-764-7700 Facsimile: 717-764-4129 www.intertek.com/building

# TEST REPORT FOR ACTS CONSTRUCTION, LLC

Report No.: M1593.01-106-31 R0

Date: 05/04/21

**SECTION 11** 

**DATA SHEETS** 

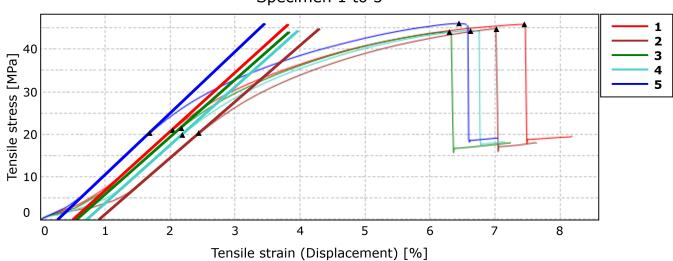


# Total Quality. Assured.

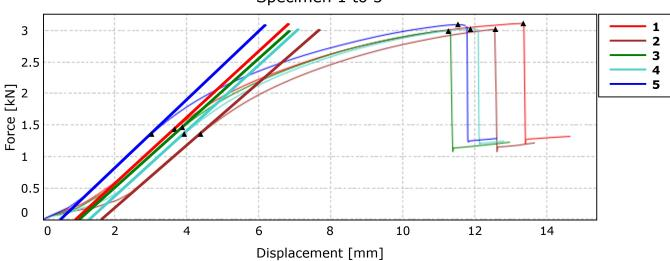
ASTM D638, Standard Test Method for Tensile Properties of Plastics

Intertek-ATI Job #	M1593.01-106-31
Client Name	Acts Construction, LLC
Sample Description	Crown ICF Plastic Cross Ties
Rate 1	25.00 mm/min
Initial Grip Separation (mm)	179.13 mm
Load Cell Capacity / ICN	10 kN / 005965
Load Cell Calibration Due Date	10/2021
Frame / ICN	Instron 3369 / 005740
Frame Calibration Due Date	10/2021
Lab Conditions	69.6ºF / 40.1% RH
User	Josh K.

# Specimen 1 to 5



# Specimen 1 to 5





	Minimum Area [mm^2]	Initial Gauge Length [mm]	Final Gauge Length [mm]	Failure Mode
1	67.93	179.13	192.51	Broke within gage marks
2	67.38	179.13	191.71	Broke within gage marks
3	68.09	179.13	190.49	Broke within gage marks
4	68.26	179.13	191.01	Broke within gage marks
5	67.25	179.13	190.67	Broke within gage marks
Mean	67.78	179.13	191.28	
Std. Dev	0.443	0.000	0.832	

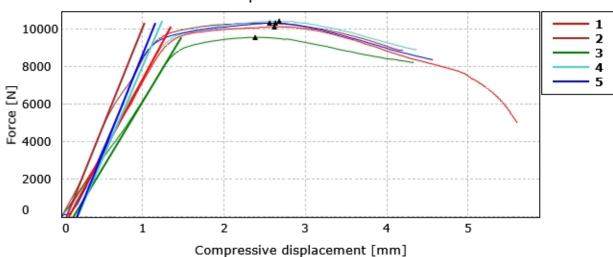
	Maximum Load [N]	Tensile Strength [kPa]	Yield Stress [MPa]	Modulus of Elasticity [MPa]	Percent Elongation (%)	Yield Elongation (%)
1	3110	45800	21.0	1383	7.5	2.0
2	3020	44800	20.2	1321	7.0	2.4
3	3000	44000	21.5	1346	6.3	2.2
4	3030	44300	20.0	1363	6.6	2.2
5	3090	46000	20.2	1444	6.4	1.7
Mean	3050	45000	20.6	1372	6.8	2.1
Std. Dev	49.776	874.021	0.646	46.690	0.471	0.279



ASTM D732-17, Standard Test Method for Shear Strength of Plastics by Punch Tool

•	,
Intertek-ATI Job #:	M1593.01-106-31
Client Name:	Acts Construction, LLC
Sample description	Crown ICF Plastic Cross Ties
Test Speed:	1.27 mm/min
Punch Diameter	25.35 mm
Test Frame / ICN:	Instron 3369 / 005740
Load Celli Capacity / ICN:	50kN / INT01425
Lab Conditions:	70.2°F / 43.1% RH
User:	Josh K.

# Specimen 1 to 5



Thickness Shear Strength Shear Modulus Yield Load Maximum Shear [mm] Load [MPa] [MPa] [N] [N] 5.87 10100 21.7 94.1 8860 2 21.7 128 6270 5.98 10300 9580 20.6 83.6 8730 5.85 5.92 10400 22.2 117 6870 5.95 10300 21.8 126 8940 21.6 7940 Mean 5.91 10200 110 Std. Dev. 0.05 348.33 0.60 19.93 1264.80



Telephone: 717-764-7700 Facsimile: 717-764-4129 www.intertek.com/building

# TEST REPORT FOR ACTS CONSTRUCTION, LLC

Report No.: M1593.01-106-31 R0

Date: 05/04/21

## **SECTION 12**

## **REVISION LOG**

REVISION #	DATE	PAGES	REVISION
0	05/04/21	N/A	Original Report Issue